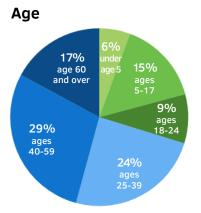
#### WESTCHESTER 2015 Community Snapshot Updated 9/8/2015 CHILDREN'S **PORT CHESTER** ASSOCIATION Children's Champions Since 1914

# DEMOGRAPHICS

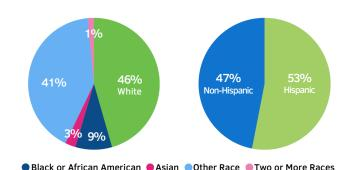


31.960 Residents 6,658 Children

# 70 diversity out of 100 SCORE

There is a 70% chance that two randomly selected people will be from different racial and ethnic groups.






unity Survey (ACS) 5-Year Estimates, Age: Table B01001; Diversity calculated based on: Table B03002; Race/Ethnicity: Table DP05; http://factfinder2.census.go

Port Chester-Rye Public School Students

### **ECONOMICS**



us Bureau: 2009-2013 American Comm



Low-income (100 - 199% of poverty level)

U.S. Census Bureau: 2009-2013 ACS 5-Year Estimates, Table B17024, http://factfinder2.census.gov.

# 9% of people in the labor force are unemployed.

U.S. Census Bureau: 2009-2013 ACS 5-Year Estimates, Table DP03, http://factfinder2.census.gov.

Percent of Children in Family Type		Median Income		
68%	Married Couple	\$83,008		
24%	Single Mother	\$24,706		
8%	Single Father	\$19,830		
U.S. Census Bureau: 2009-2013 ACS 5-Year Estimates, Tables S0901 and B19126, http://factfinder2.census.gov.				

#### **Monthly Housing Costs**

-	-
<b>\$2,087</b> Owners	63% of renting households are rent burdened.
<b>\$1,442</b> Renters	NOTE: Rent burden is defined as spending more than 30% of household income on rent.

U.S. Census Bureau: 2009-2013 ACS Survey 5-Year Estimates, Tables S2503 and DP04, http://factfinder2.census.gov.

#### School Based Health Center

**Open Door Family Medical Centers** operates five health centers within Port Chester schools.

By providing students with primary care services and health education without the need to miss class. the centers promote both health and academic success.



All students are eligible, and there are no out-of-pocket costs or copays. Open Door Family Medical Centers: School-Based Health Cente https://www.opendoormedical.org/services/school-based-hea

# had limited proficiency in English.

**EDUCATION** 

25%

were suspended.

5%

New York State Education Department (NYSED): 2013-14 Report Card Database; 2014 Limited English-Proficient Students, 2013 Attendance and Suspensions, 2014 Free/Reduced Lunch, http://data.nysed.gov/downloads.php.

# Academic Proficiency Rates\*

Subject-Grade	2014	2015	Trend
Math-3rd	23%	26%	1
Math-8th	2%	8%	1
ELA-3rd	16%	15%	$\downarrow$
ELA-8th	16%	24%	1

\*Percent of students at levels 3 or 4 on English Language Arts & Math exams.

NOTE: As of 2014, 8th grade advanced math students can opt out of the 8th Grade Math exam and take the High School Regents exam instead. NYSED: 2014-2015 Grades 3-8 English Language Arts and Mathematics District and Building Aggregates, http://www.p12.nysed.gov/irs/ pressRelease/2015800/home.html.

#### 74% of students graduate from high school by June of their fourth year.

2014 On-time Graduates

61%

received free or reduced lunch.

26% 74%

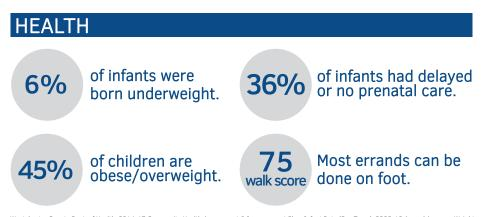
2014 College-ready Graduates

Yet only 26% of graduates are ready for college or careers.

NYSED: 2010 Total Cohort 4-Year Outcome; 2014 Graduation Rate and Enrollment Outcomes by Student Subgroup. 2014 English Language Arts & Mathematics Aspirational Performance Measure, http://www.p12.nysed.gov/irs/pressRelease/20141218/home.html.

# 78% of adults ages 25+ don't have a bachelor's degree.

28%	29%	20%	13%	9%		
Less than high school graduate	High school diploma or GED	Some college or Associate's degree	Bachelor's degree	Graduate or prof. degree		
U.S. Census Bureau: 2009-2013 ACS 5-Vear Estimates Table S1501 http://factfinder2.census.gov						



Westchester County Dept. of Health: 2014-17 Community Health Assessment & Improvement Plan, Infant Data (Rye Town): 2008-10 Ar Data (Port Chester-Rye School District): 2008-10 Combined, http://health.westchestergov.com/images/stories/Data-Stats/Community 2014-17.pdf, WalkScore<sup>®</sup> analyzes pedestrian friendliness & distance to amenities (Village of Port Chester): https://www.walkscore.com CREDITS: Major support provided by Westchester Community Foundation and The John P. and Constance A. Curran Charitable Foundation. Project leader: Anna Wright. Supervisor: Limarie Cabrera. Data Collection: Joanna Ezratty.